• **ΙΙ**• **W**Δ**S**Δ**B**Ι•

DELIVERABLE D3.1 WHITE-LABEL SHOP FOR DIGITAL INTELLIGENT ASSISTANCE AND HUMAN-AI COLLABORATION IN MANUFACTURING

Title	Shop prototype for digital assistance solutions demonstrator
Document Owners	Alessandro Canepa (I-Deal)
Contributors	Federico Tonin (I-Deal)
Dissemination	PU
Date	30/11/2023
Version	2.0



Co-funded by the Horizon Europe programme of the European Union under Grant Agreement № 101092176

VERSION HISTORY

Nr.	Date	Author (Organization)	Description
0.1	01/09/2023	Alessandro Canepa (I-Deal)	Deliverable structure
0.2	30/09/2023	Alessandro Canepa (I-Deal)	Initial Draft
0.3	15/10/2023	Federico Tonin (I-Deal)	Second version
0.4	15/11/2023	Alessandro Canepa & Federico Tonin (i-Deal)	Third version
1.0	20/11/2023	Alessandro Canepa (i-deal)	Final version for peer review
2.0	30/11/2023	Alessandro Canepa (i-deal)	Final version for submission

Reviewers

Name	Organization
Stefan Wellsandt	BIBA
Giacomo Cabri and Federica Mandreoli	Unimore
Maria Papaspyropoulou	Atlantis

DISCLAIMER

This document does not represent the opinion of the European Commission, and the European Commission is not responsible for any use that might be made of its content. This document may contain material, which is the copyright of certain WASABI consortium parties, and may not be reproduced or copied without permission. This document is supplied confidentially and must not be used for any purpose other than that for which it is supplied. It must not be reproduced either wholly or partially, copied or transmitted to any person without the authorisation of the Consortium.

ACKNOWLEDGEMENT

This document is a deliverable of the WASABI project. This project has received funding from the European Union's Horizon Europe programme under grant agreement N° 101092176





CONTENT

1. EXECUTIVE SUMMARY	4
2. INTRODUCTION	4
2.1 Purpose and scope of the deliverable	4
2.2 Relation to other WPs and tasks	5
2.3 Structure of the deliverable	5
2.4 Synchronization with WP1	5
2.5 The added value of WWLS	
3. STRUCTURE OF WASABI SHOP	10
3.1 PrestaShop features and limits	
3.1.1 Main features of PrestaShop	
3.1.2 Adaptations needed	
3.2 Wasabi White Label Shop (WWLS) STRUCTURE	
3.2.1 WWLS instance	
3.2.2 Shop instances	
3.2.3 Federation Module	
3.3 WASABI WHITE LABEL SHOP GUIDE	
3.3.1 Administrator	
3.3.2 Customer	
3.3.3 Seller	23
4. conclusions and next steps	29
4.1 Lessons learnt and next steps	

LIST OF FIGURES

Figure 1: Wasabi White Lable Shop (from the DoA)			6
Figure 2: questions from initial WWSLWWSL workshops		(6
Figure 3: first Master Shop Instance.		1	3
Figure 4: clone for new Shop instance		1	4
	••		

Figure 5: autentication	16
Figure 6: Login	17
Figure 7: Dashboard	
Figure 8: Applications	
Figure 9: Shop dashboard	20
Figure 10: Customer login	21
Figure 11: Account creation	22
Figure 12: Login to account	23
Figure 13: Seller account creation	24
Figure 14: Seller creation	25
Figure 15: Seller dashboard management	26
Figure 16: Seller statistics dashboard	27
Figure 17: Add new product	
Figure 18: new product confirmation	29





1. EXECUTIVE SUMMARY

The overarching goals of WP3 of Wasabi encompass configuring PrestaShop software for digital assistance and designing a federation extension (T3.1), implementing NFT-based skill royalty distribution (T3.2), assessing legal considerations, and adapting learning concepts for digital assistance in manufacturing (T3.3 and T3.4).

The core goal of T3.1 is to provide the Wasabi White Label Shop (WWSL), a versatile platform allowing rapid creation of custom instances tailored to diverse applications, to support the implementation of Wasabi pilots, including the ones from the future open call winners. The added value of WWLS lies in its agnostic platform, empowering instance owners to swiftly create customized instances. This flexibility fosters tailored solutions, diverse business models and decentralized data control, ensuring a dynamic and responsive tool for the wide array of applications and services.

More in detail D3.1 describes the development carried out in T3.1 from M4 to M9 of the federated WWLS and provides a summary of interactions with end users, encompassing aspects such as applications, data management, business models, and technical constraints. This document includes also the description of the activities carried out to synchronize WP3 activities with other work packages (WPs) and tasks, emphasizing collaboration with WP1 to align with end-user requirements.

The WWLS structure is outlined, detailing PrestaShop adaptations to support physical and virtual products, skills, and services. Integration with the NFT-based royalty management framework and the federation module is explained, showcasing the interconnected nature of the Wasabi project components.

The document concludes with a comprehensive guide for administrators, customers, and sellers, offering insights into the functionalities of the WWLS.

2. INTRODUCTION

2.1 Purpose and scope of the deliverable

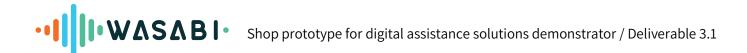
The purpose of WP3 is to provide the federated white-label shop (OKR 3.1) and supportive services to facilitate the adoption of advanced user interfaces in manufacturing. Goals:

- 1) Configure and adapt existing open-source shop software for digital assistance (T3.1)
- 2) Design, develop, and demonstrate a federation extension for the adapted shop (T3.1)
- 3) Design, develop, and demonstrate an NFT-based skill royalty distribution (T3.2)
- 4) Identify and assess the legal situation of applying digital assistance solutions (T3.3)
- 5) Adapt learning and training concepts for digital assistance in manufacturing (T3.4)

Task 3.1: Federated shop for digital assistance solutions is expected to last from M4 to M15, is led by IDEAL and supported by the contribution of ATL, BIBA and ICCS.

This task adapts the PrestaShop software to support digital assistance solutions. IDEAL is expected to adapt the software to be capable of presenting software, hardware, services, and assistant skill packages to buyers. This includes designing the offers' pages, collecting offer descriptions from partners, creating a pricing mechanism and preparing an area for the legal terms. The result will be a PrestaShop template or module demonstrated in D3.1.





Based on the activities of T3.1, the current deliverable D3.1 provides the first template of PrestaShop to support digital assistance solutions and will support the follow up deliverables D3.3 and D3.4.

2.2 Relation to other WPs and tasks

The activities of T3.1 are coordinated with the input from T1.4 and will support the activities of WP4 and WP5. Related deliverables are D3.1 (due at M9), D3.3 and D3.4 both due at M15.

SYXIS coordinates the creation of a software deployment mechanism to create assistance solution instances in a public/private cloud or edge device (D3.3), focussed on cloud services provided by, e.g., Amazon or Google, and TTTECH's edge devices.

ATLANTIS will develop a federation module (D3.4) for the adapted shop aligned with standards and guidelines from organizations, such as IDSA. ICCS will extend PrestaShop to provide a Web3 enabled layer and will contribute to the federated module with their knowledge of the IDSA specification and concepts.

2.3 Structure of the deliverable

This document is divided into three sections:

- the summary of the activity of synchronisation with WP1: this section summarizes the definition of the common understanding with the end users about the WWSL and the response to the requirements expressed in WP1 (par. 2.4).
- the demonstrator of the first version of Wasabi While Label Shop (WWLS) in PrestaShop: this section shows the first demonstrator of the shop (par.3)
- the conclusions and next steps will drive the next activities of T3.1 and of the other related ones (par.4).

2.4 Synchronization with WP1

The vision of WASABI is that: «Digital assistance and conversational AI become standard practices to reach sustainability goals in manufacturing» and access to these benefits will be as simple as selecting and configuring Applications from an online store, and interoperability minimizes vendor lock-in and maximizes information valorization. New AI-focused training services for employees will be a general practice too." In the project, this key goal is to be realized:

- RO 3.1: Federated white-label shop for digital assistance solutions: an online shop built with open source software and in-built shared dataspace for shop instances. Grants access to a wide range of software, hardware, and non-technical services needed for sustainability and resilience-oriented assistance solutions.
- RO 3.2: Skill-interoperability demonstrator: a prototype presenting how different digital assistant frameworks could use the same skill. This result will suggest how standardization could increase the adoption of digital assistants in the industry (KER 6).

On the technical side, the WWLS can be introduced as in **Figure 1**.:



		Customized P				Newm	
Skill package shelf	Waste valorization	Workforce management	Quality testing				module
Hardware shelf	Noise filtering peripherals	Mobile devices	Edge devices	<u>.</u>		nodule	token mo
Service shelf	Human-AI collaboration trai		used change agement	Legal webinars]	Federation	Non-fungible (
Utility shelf	Edge device manager	Deployment too	1			F	Non-fi
		COALA	sistant infrastruc	tavo			

Figure 1: Wasabi White Lable Shop (from the DoA)

On the basis of these definitions, WP1 and WP3 have been deeply collaborating in order to align the requirements expressed by the end users and the potentialities of the white label shop.

In fact, since the kick off meeting in April 2023 and then in the calls to define the requirements by the end users it has been clear that the definition of a common understanding of the meaning of WWLS, in that moment missing, was the first goal of WP3. More in detail, WP1 expressed a list of questions by the end users:

Results of initial white-label shop exercise

Apps:

- Tailor-made or existing solutions? What kind of apps will the shop contain? How can it involve customers? Preliminary survey to suggest apps? How to order a new product?
- How to communicate the value of apps from the development point.
- of view? How to choose the right apps/services from the shop?
- Will the shop offer any guidance on what to buy? Will there be pre-defined packages (functions, devices) available in
- the shop? Who is in charge of the maintenance of the marketplace?
- Who will develop the A services?
- What are the shop instances? Is it related to the different digital assistant frameworks?

- assistant name more than a success to each shop instance? Will there be demo versions available before buying? Will suggestions for apps that are realized be partly credited to the ones who ask for that particular functionality?

Data:

- How to establish connectivity with data sources?
- How to assess the usability of internal data for AI?
- Now to assess the coalinity of international data for we Does the solution need a Learn Management System (LMS)? How will the data be integrated or changed to fit in the shared database? Do we need a LMS for training?

To be classified:

How to pay (invoices) with procurement systems? What would be the value of a functionality that could automatically create a training program based on a written proceeding 2 procedure?

Business Model:

- How should non-technical services be made available for the white-label shop?
 - Focus on particular sectors? (manufacturing services, healthcare)

- Propose a service pay per use or subscription? Will the shop almonly at companies? B2B or B2C? How is customer support working? Will it be possible to order totally new services? Does the shop suggest additional services like "training" after an assistant is chosen? What is the business model behind the store? Is there any possibility of making B2B connections through the store and maybe
- Is there any possibility or making but connections through the store and maybe selling customizations?
 The store should minimize the vendor lock-in, but how can one use our application which is tailored to our use case?
 Which indirect basefits can companies draw from the shared dataspace?
 Who will be the user of the shop?
 Is the sendirect take may be an even of the sendirect take take takes and the problem of the sendirect takes the sendirect takes takes the problem of the sendirect takes the sendirect takes takes the sendirect takes t
- + Is the application going to be published after the name of the specific company that designed it?
 - Will all services involve COALA software?
- How will the shop be funded? (Apple App store takes percentages of app sales)
 Will there be any refund possibilities if the purchased solution doesn't work as
- Will it be possible to ask for new products/services?

End-users:

- What skills would be most valuable for AI training?
 How to establish trust in the customer business?
- How to know which vendor to trust? How to create trust in end-users?

- How to create trust in end-users? Who orders something from the shap? What does the shap user need to know? (technical background) How should training be carried out? (dob site, online, computer-based training?) Should the training be individual or generic (scope: shop or COALA)? What is the minimum requirement of personal training for workers? (scope: shop or COALA) The submore will have the next initiation choose the development of the submore and the set of the s
- The customer will have the possibility to choose the developer company? · Traininghow? In-house, online, synchronous/asynchronous, web-based/computer hased/device-based?

Figure 2: questions from initial WWLS workshops.

- What is the aim of the white-label shop?
- Why a totally new white-label shop and not an existing one? What will be the differences?
- What is the language of the white-label shop?
- · What other assistant will be offered apart from
- COALA? How should we integrate the open-call results into the white-label shop?
 How will the use cases be integrated into the

- How will white-label shop increase company X

Requirements:

- Will there be technical constraints/requirements
- for developers concerning the store? Needed certificates or guarantees? (medical
- How should we place orders for "future" solutions? Is it possible ?





To create this common understanding i-Deal, as leader of WP3 and responsible of D3.1, organized **5 workshops** dedicated to introduce the WWLS and to answer to the questions introduced in WP1 by the end users: two workshops took place in coincidence with the monthly general calls of August and September 2023, the third one in WP3 general call in September while the last two ones have been specifically organized for the end user and tool place in October 2023.

This set of presentations reached all the partners of the project and created a clear and shared vision of what is the WWLS, of what are its instances and finally what is put at disposal of the end users to implement their pilots.

More in detail, each of the questions expressed in WP1 has been addressed as follows:

Applications

- Tailor-made or existing solutions? The white label shop is agnostic about what is on sale. It is pure a • channel of sale, then the answer is both ones.
- What kind of Applications will the shop contain? See the first question.
- ٠ How can it involve customers? Preliminary survey to suggest Applications? This does not involve the while label instance
- How to order a new product? Putting it in the cart of the shop. •
- How to communicate the value of Applications from the development point of view? It is up to owner of ٠ the shop instance. The white label shop is not involved and gets a commission from each sale for its service. The collection of the commission is managed by NFTs, managed by ICCS is T3.2
- How to choose the right Applications/services from the shop? By reading its description on its instance
- ٠ Will the shop offer any guidance on what to buy? Yes, each shop instance must provide its own (for ex video, images, etc...)
- Will there be pre-defined packages (functions, devices) available in the shop? In general each instance ٠ owner can decide
- Who is in charge of the maintenance of the Shop? Of the white label shop infrastructure is up to i-Deal, of each content it is up to each instance owner
- Who will develop the IA services? The developer of that specific skill.
- What are the shop instances? They are clones of the white label shop customised by the use case owner ٠ with its offer of: physical products, virtual products and skills
- Is it related to the different digital assistant frameworks? This does not affect the white label shop but the ٠ specific instance content.
- Who decides who has access to each shop instance? In terms of security, the shop instance owner • approves the single shop and customers (for example the policy as regards the purchases obyguest or by registered customers).
- Will there be demo versions available before buying? If they want to put a demo of the skill in the instance, yes: it can be put in the description
- Will suggestions for Applications that are realized be partly credited to the ones who ask for that particular functionality? PrestaShop offers the possibility to show the related products, for example a skill can be related with a physical product to which it is related.

Data

These questions are referred to the contents of the single instances while the WWLS is not directly involved in the management of data but is dedicated to the creation of the infrastructure to enable the deployment of the usecases. Their understanding has been significantly important to provide the use cases with a clear vision about what is managed by the WWLS and what is under the control of the instance managers.





- How to pay (invoices) with procurement systems? The skills (or products) are paid by standard method (credit card, etc...) to the shop instance owner. For the skills, every developer receives royalties on the basis of the sales of its product by Crypto transfer, ruled by the Skills Json Files. For the physical and virtual products, by the procedure of withdraw on the basis of predefined agreements.
- What would be the value of a functionality that could automatically create a training program based on a written procedure? This is a skill which might support the training provider, which is expected to pay for it.

Business model

- How should non-technical services be made available for the white-label shop? The white label shop is agnostic towards the contents. Any content can be sold.
- Focus on particular sectors? (manufacturing services, healthcare). This does not affect the white label shop
- Propose a service pay per use or subscription? PrestaShop does not manage subscriptions or pay per use
- Will the shop aim only at companies? B2B or B2C? It is up to the instance owner to decide
- How is customer support working? It is up to the instance owner to decide
- Will it be possible to order totally new services? It is up to the instance owner to decide
- Does the shop suggest additional services like "training" after an assistant is chosen? Related products, up to the instance owner to decide
- What is the business model behind the store? It is up to the instance owner to decide
- Is there any possibility of making B2B connections through the store and maybe selling customizations? Not automatically, must be managed manually
- The store should minimize the vendor lock-in, but how can one use our application which is tailored to our use case? Each instance can have many vendors, in general there is no lock in
- Which indirect benefits can companies draw from the shared dataspace? Not involving the white label shop
- Who will be the user of the shop? Of the white label, it is the instance owner
- Is the application going to be published after the name of the specific company that designed it? It is up to the instance owner to decide
- Will all services involve COALA software? Not involving the white label shop
- How will the shop be funded? (Apple App store takes percentages of app sales). Each seller account, on each instance can have its specific commission on its sold products. It depend on the specific agreements between the instance owner and the content creator
- Will there be any refund possibilities if the purchased solution doesn't work as intended? It is up to the instance owner to decide
- Will it be possible to ask for new products/services? It is up to the instance owner to decide

End users and IT service providers

All these question do not involve the white label shop, which is agnostic and only used to create the instances for the uses cases. Generic:

- What is the aim of the white-label shop? To provide the replicable tool to create the shop instances
- Why a totally new white-label shop and not an existing one? What will be the differences? "White" means agnostic, it is the basis to create the instances. An existing one is an instance.
- What is the language of the white-label shop? PHP, the CMS is PrestaShop as indicated in the proposal
- What other assistant will be offered apart from COALA? Not involving the white label shop
- How should we integrate the open-call results into the white-label shop? They are not integrated into the white label shop but into the instances.



- How will the use cases be integrated into the white-label shop? The use case will create their own instances
- How can others benefit from my experience stored in the shop instances? This does not involve the white label shop
- How will white-label shop increase company X productivity? Because it supports the creation of an instance in few minutes by using an existing white label Shop, instead of creating it from scratch.

Constraints/Requirements by the WWLS

- Will there be technical constraints/requirements for developers concerning the store? Yes, for example the specific requirements of PrestaShop (PHP >8.0, MySQL, etc...)
- Needed certificates or guarantees? (medical sector). It depends on the use case, not managed by the shop or by the functionalities of the instance. It regards the single instance compliance.
- How should we place orders for "future" solutions? Is it possible? After the end of the project, it depends on the definition of the subject in charge of maintain the white label shop and/or the single instances.

This set of questions and answers will be used also to define the FAQs for the participant to the open calls of Wasabi.

To **summarize the Q&A** discussed with the end users, the white label shop concept revolves around providing a versatile platform for creating custom instances tailored to various applications. It remains agnostic about the specific content or solutions being sold, acting purely as a channel for sales. The overarching theme is flexibility, allowing instance owners to choose between tailor-made or existing solutions. The shop instances, essentially clones of the white label shop, are customized by the use case owner to offer physical products, virtual products, and skills. Several key aspects and questions guide the framework:

- **Content and Applications**: The shop instances can contain a wide range of Applications, and the decision on whether to offer tailor-made or existing solutions is at the discretion of the instance owner. Customers can be involved through preliminary surveys, although this does not directly impact the white label shop. Ordering new products is simplified by adding them to the cart.
- Value Communication: Communicating the value of Applications is left to the instance owner, and the white label shop receives a commission for its service. The commission collection is managed through NFTs, specifically by ICCS in T3.2.
- **Choosing Applications/Services**: Customers can choose Applications or services by reading their descriptions on the instance. Each shop instance must provide guidance in the form of videos, images, etc. There is the possibility of related product suggestions.
- **Maintenance and Security**: Maintenance responsibility differs; i-Deal manages the white label shop infrastructure, while each instance owner handles content maintenance. Security measures, including access control, are under the purview of the instance owner.
- **Data Management**: The white label shop is not directly involved in data management. Understanding the division between what is managed by the WWLS (White-Label Shop) and the instance managers is crucial for clear vision and operation.
- **Payment Methods**: Skills or products are paid to the shop instance owner through standard methods, while developers receive royalties via Crypto transfer. The value of functionalities, like automatic training program creation, is determined by the market, with the expectation that training providers will pay for such skills.



- **Business Model**: The business model for the shop instances is customizable by the instance owner. It can cater to B2B or B2C, offer additional services, and minimize vendor lock-in by allowing multiple vendors.
- **Customer Support and Refunds**: Customer support, refund policies, and additional services are at the discretion of the instance owner.
- **End Users**: The end user of the white label shop is the instance owner. The aim is to provide a replicable tool for creating shop instances. The choice of a new white-label shop over an existing one lies in its agnostic nature.
- Integration and Requirements: Integration of open-call results and use cases is into the instances, not the white label shop. Technical constraints for developers include meeting specific requirements of PrestaShop. Certificates and guarantees depend on the compliance of the single instance, not the shop.

At the end of this exercise the end users and the other participants of the project have bene trained about the significance of the WWLS, of the instances an of the potential of the instrument provided to them.

2.5 The added value of WWLS

In essence, the WWLS is a foundational tool for Wasabi deployment.

Its first unique value lies in its **agnostic platform**, empowering instance owners to swiftly create customized instances. It offers unparalleled flexibility, allowing tailored solutions, diverse business models, and decentralized data control. This adaptable framework fosters rapid deployment, ensuring a dynamic and responsive marketplace for a wide array of applications and services.

In addition, its **open integration** (fig.1) **with the NFT**-based royalty management framework for skill developers provided by ICCS and with the **federation module** by Atlantis enables the **open and flexible deployment of Wasabi concept in the use cases** already provided by the end users of the consortium and, in the future by the open call winners and third parties.

3. STRUCTURE OF WASABI SHOP

3.1 PrestaShop features and limits

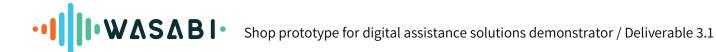
PrestaShop is one of the most used Open Source CMS for e-commerce websites. Started in 2005 as a student project in Paris, has been widely adopted through years by companies, gaining a significant global presence with more than 300.000 instances worldwide with more than 25B of turnover.

PrestaShop has evolved into a robust and versatile e-commerce solution, driven by its commitment to opensource principles, user-friendly design, and a responsive community. Its continuous updates and feature enhancements reflect the platform's dedication to staying relevant in the competitive e-commerce landscape. The latest major version is the 8.x family, that has been used for WASABI Shop.

3.1.1 Main features of PrestaShop

Open-Source and Community-Driven





PrestaShop's Open Source nature fosters a vibrant community of developers, designers, and users who contribute to its evolution. This community-driven approach ensures continuous improvement and adaptability.

Modular Architecture

PrestaShop's modular architecture allows users to extend the platform's functionality with additional modules and themes. This flexibility enables merchants to tailor their online stores to specific needs without expensive development efforts.

User-Friendly Interface for Merchants and Customers

The platform offers an intuitive and user-friendly interface, making it accessible to individuals with varying technical expertise. From product management to order processing, PrestaShop strives to simplify the e-commerce experience for merchants. PrestaShop also recognizes the importance of mobile commerce and ensures that online stores built on the platform are responsive and optimized for various devices. This responsiveness contributes to a seamless shopping experience for customers on smartphones and tablets.

SEO¹-Friendly

The platform includes features to optimize online stores for search engines, enhancing visibility and discoverability. Merchants can customize URLs, meta tags, and other SEO elements to improve their website's ranking in search engine results.

3.1.2 Adaptations needed

Shop transformation

PrestaShop is an e-commerce solution, made for a single merchant that wants to sell its products.

WWLS has been designed to be an **agnostic platform**, empowering instance owners to swiftly create customized instances.

This feature has been added with a Shop module that has been selected, installed, configurated and customized to give these extra functionalities:

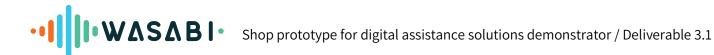
- Merchants can register to WWLS and make an application for creating their own shop;
- Shop admins can approve or decline an application request, maybe after a validation of provided documents;
- Merchants and admins can edit single shops features and behavior like logo, name, description, cover image, contact links;
- Merchants can manage their products, features, quantities;
- Merchants can manage stocks and manage quantities for each products, also in bulk mode;
- Merchants can manage messages, commissions, discounts, carriers used for physical products shipment;
- Merchants can check membership status (if applicable) and make withdrawal requests to Shop admins.

Product types

PrestaShop comes with full support to physical and virtual products. To satisfy WASABI requirements we also added two specific types of products: skills and services.

¹ SEO means Search Engine Optimization and is the process used to optimize a website's technical configuration, content relevance and link popularity so its pages can become easily findable, more relevant and popular towards user search queries, and as a consequence, search engines rank them better.





Skill product is the main innovation of Wasabi Shop, and PrestaShop needed to be adapted to support additional fields necessaries for skills purchase and description.

The main extra filed is the JSON field that hosts skills info like dependencies, developers, royalties etc. This filed in the PrestaShop Backoffice also contains an embedded validator to ensure that JSON syntax is correct.

User types

PrestaShop comes with many types of users already configurable. We added a particular kind of users called "Developer" that needed to be integrated in Shop module to see how many skills of the specific developer have been sold and the amount of royalties gained by developer.

Its integration with the NFT-based royalty management framework for skill developers provided by ICCS (T3.2) and with the federation module(T3.1) by Atlantis enables the open and flexible deployment of Wasabi concept in the use cases already provided by the end users of the consortium and, in the future by the open call winners and third parties.

3.2 Wasabi White Label Shop (WWLS) STRUCTURE

3.2.1 WWLS instance

The first Shop created is the WWLS and the first instance for demonstration. This demo instance is for testing purposes only and will be used to showcase features and capabilities.

It has been branded with Wasabi logo and colors, with demo shops and products inside. This first instance is the base software that will be cloned for each subsequent instance.

Each instance owner will clone this WWLS instance into a new domain and web server under its own management, in order to create the new customized instance that will have real shops, products customers and will be focused on a specified topic with specific marketing strategies.



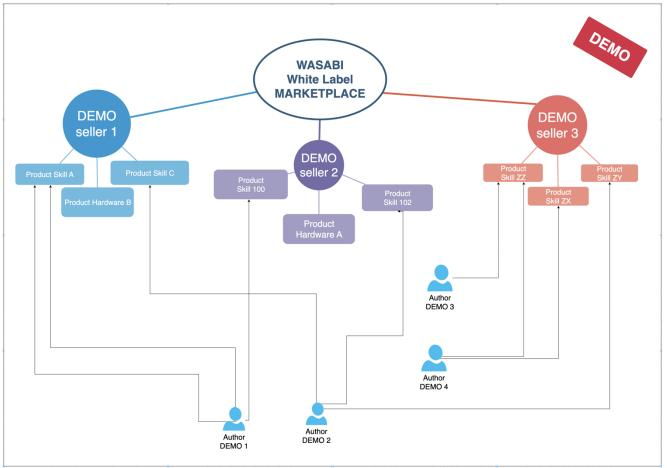


Figure 3: White Label Shop DEMO Instance.

3.2.2 Shop instances

Each use case represents a new instance of the base WWLS.

New instances will be the result of a "fork" of the WWLS, that will be made following a specific technical step-bystep guide.

The source repository is: <u>https://gitlab.com/orangepix/wasabi.git</u> and contains base PrestaShop files, Market Place module, various customizations, and installation instructions.

That strict separation brings many advantages to each use case project, and also means each instance will have:

- Its own administrator
- Its own domain
- Its own server / hosting provider
- Name, brand, layout, marketing strategies
- Merchants, shops, products, developers etc.
- Fees, commissions etc.



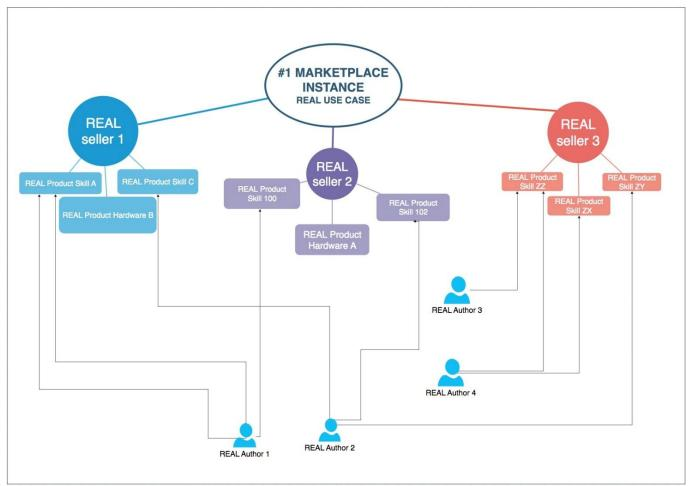
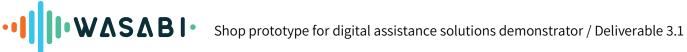


Figure 4: clone for new Shop instance

3.2.3 Federation Module

The Federation Module is designed to ensure secure data exchange between the different instances of the White Label Shop. To achieve the creation of secure data transfer, sharing and sovereignty, the module will follow IDSA specifications. With the addition of the Federated Module, each individual WLS instance can be aware of the rest, and it will be able to communicate and share information with them. The exchange of information can involve catalogues of shop offers, as well as user information. The Federation Module will utilize the available PrestaShop Web Service APIs to establish communication with individual instances. The Module will also specify its own endpoints for the instances in order to set up their registration and perform the federated queries. Internally, an architecture that corresponds to the IDSA standards is designed to be set up. The operations of the API endpoints can be categorized as implementing the following functionalities: WLS Registration, Federated Querying and Auditing.





3.3 WASABI WHITE LABEL SHOP GUIDE

The Guide reported in this chapter serves as a guideline for product and skills developers and end users to navigate and use the Wasabi Shop. It has been shared from the early phases of the project to the whole Wasabi consortium, in the shared folder that can be accessed at these links:

https://wasabi.i-dealsrl.com/repository/Wasabi-guide-v01.pdf https://wasabi.i-dealsrl.com/repository/WASABI-video-d31.mp4





3.3.1 Administrator

1.0 - HTTP Authentication

To avoid crawlers and SEO issues for this evaluation stage, we added an HTTP authentication that prevents site access without credentials. This authentication works for all websites.

Credentials: please contact federico.tonin@i-dealsrl.com to obtain the credentials: the ones shown in the deliverable are only for demo purposes and not working.

USER: ideal PSW: ******

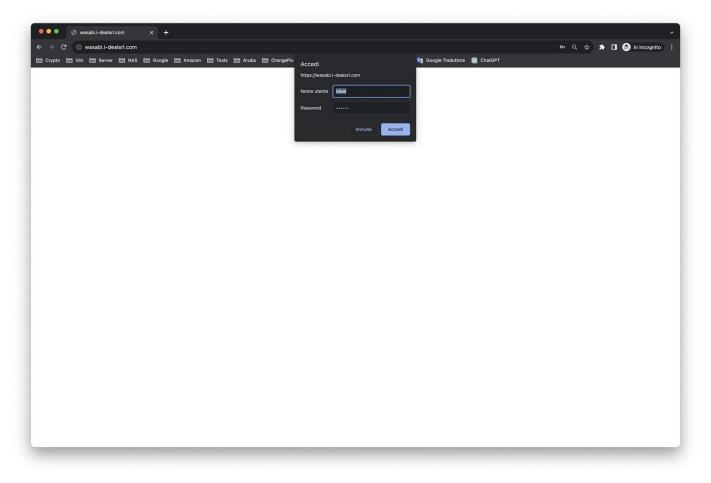


Figure 5: autentication





1.1 Login

Credentials: please contact federico.tonin@i-dealsrl.com to obtain the credentials: the ones shown in the deliverable are only for demo purposes and not working.

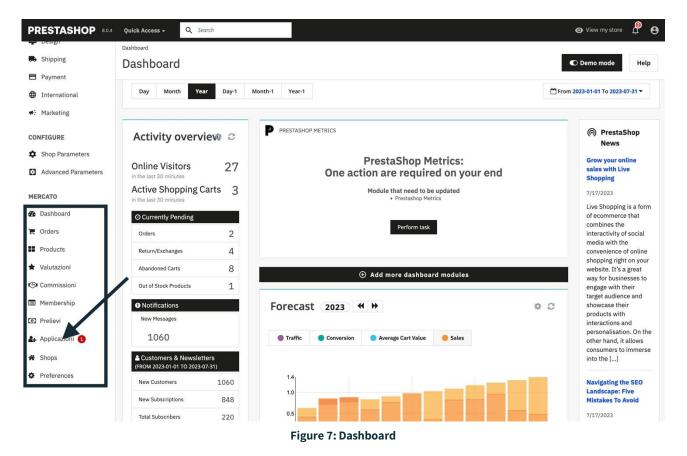
← Back to Wasabi	PrestaShoj 8.0.4	p	
	DRESTASH Wasabi Email address admin@wasabi.test Password 	*	*wasabiadmin2023
	V Stay logged in © PrestaShop" 2007-2023 - All r ♥ f O	I forgot my password	

Figure 6: Login





1.2 Manage sellers



- Open the Shop Applications from PrestaShop admin panel .
- Check all the request and approve or decline a seller. •

PRESTASHOP 8.0.4	Quick Access 🗸	Search				View my store	¢ 0
«	Mercato / Applica						
✓ Dashboard	Applicati	ons					Help
SELL	Dashboard	Morders 💞 Products	🚖 Ratings 🛛 🍓 Commissions	📑 Membership 🛛 🖀 Withdrawals	Applications 1	Shops ~	•••
Grders	希 > Applicatio	ins					
En Catalog	-						
O Customers	Applic	ations 3					
Customer Service	ID 🕶 🔺	Customer name 🕶 🔺	Customer email 🕶 🔺	Introduction	Status 🕶 🔺	,	Action
II Stats				-		Q File	ter
IMPROVE	4	Seller Wasabi	seller@wasabi.test	I want to become a seller	Pending	Q View	•
nodules	2	I-Deal Srl	design@orangepix.it		Approved		•
🖵 Design	1	Andrea Pozza	andrea.pozza@orangepix.it	Voglio diventare un venditore!	Approved		•
🖶 Shipping							
Payment	Showing 1 to 3	3 of 3 (1 Pages)				Items per page: 2	20 🗸
International							
♥ Marketing							
CONFIGURE							
Shop Parameters							
Advanced Parameters							
MERCATO							
A Dashhoard							

18



The second
Action
Action
V Q Filter
€ View ▼
R
Approve
X Decline
Delete

Figure 8: Applications





1.3 Shop dashboard

Open the Shop Dashboard from PrestaShop admin panel. 1.

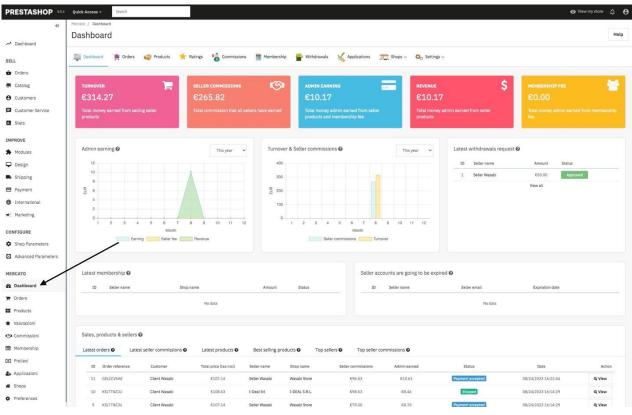
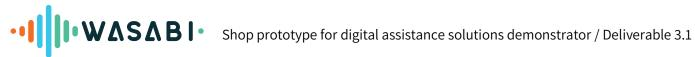


Figure 9: Marketplace dashboard





3.3.2 Customer

1.1. Login

Credentials: please contact federico.tonin@i-dealsrl.com to obtain the credentials: the ones shown in the deliverable are only for demo purposes and not working.

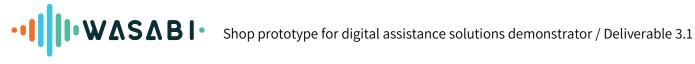
USER: user@wasabi.test

PSW: wasabiuser2023

•• 1 •WASABI•	Searc	n our catalog			٩		온 Sign in 🍹 Cart
PR	ODUCTS VIRTUAL PRO	OUCTS SKILLS	ABOUT US	LEGAL	SHOPS	CONTACT US	
		-				4.3	
		LOG IN TO	YOUR ACCOU	INT			
	Email						
	selle	@wasabi.test					
	Passw	ord					
	wasa	biseller2023		HIDE			
	Forgot	our password?					
			SIGN IN				
		No accour	t? Create one here				
		1					
SIGN UP TO OUR NEWSI	LETTER					(5	

Figure 10: Customer login





1.2. Register

Credentials: please contact federico.tonin@i-dealsrl.com to obtain the credentials: the ones shown in the deliverable are only for demo purposes and not working.

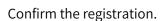
Insert required data.




CREATE AN ACCOUNT Already have an account? Log in instead! Social title O Mr. O Mrs. First name Client Only letters and the dot (.) character, followed by a space, are allowed Last name Wasabi Only letters and the dot (.) character, followed by a space, are allowed Email client@wasabi.test Password wasabiclient2023 ✓ Enter a password between 8 and 72 characters The minimum score must be: Strong Birthdate (Optional) 11/11/1970 (E.g.: 05/31/1970) O Receive offers from our partners Accetto le condizioni generali e la politica di riservatezza Customer data privacy

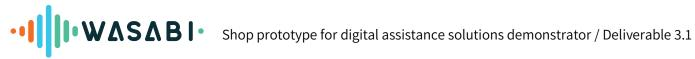
I dati personali che ci fornisci sono utilizzati per rispondere alle tue domande, elaborare gli ordini o consentire l'accesso a informazioni specifiche. Hai il diritto di modificare e cancellare tutte le informazioni personali che si trovano nella pagina "Il

Figure 11: Account creation









3.3.3 Seller

1.3.Login

Credentials: please contact federico.tonin@i-dealsrl.com to obtain the credentials: the ones shown in the deliverable are only for demo purposes and not working.

USER: <u>seller@wasabi.test</u>

PSW: wasabiseller2023

•• •WASABI•				Q)		😤 Sign in 🍹 Cart
PRODUCTS VIRTUAL PRODUCT	S SKILLS	ABOUT US	LEGAL	SHOPS	CONTACT US	
	1000				1.00	
	LOG IN TO Y	OUR ACCOU	INT			
Email						
seller@wa	sabi.test				100	
Password						
wasabise	er2023		HIDE			
Forgot your p	assword?					
	s					
	No account?	? Create one here			1	
		_		-		
SIGN UP TO OUR NEWSLETTER					_	

Figure 12: Login to account

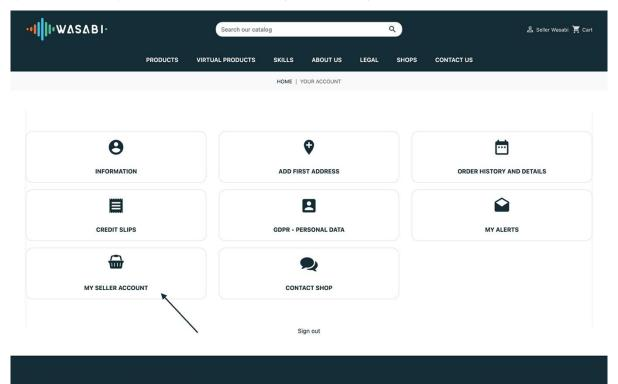




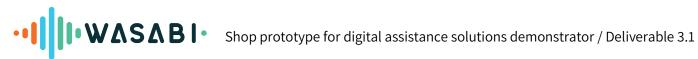
3.2 Register

Credentials: please contact federico.tonin@i-dealsrl.com to obtain the credentials: the ones shown in the deliverable are only for demo purposes and not working.

- 1. Register an account as seen in 2.1.2, search for <u>https://wasabi.i-dealsrl.com/registration 2</u>.
- 2. Open user area https://wasabi.i-dealsrl.com/my-account, /my-account.



IIII WASABI	Search our catalog						온 Seller Wasabi 📜 C	
	PRODUCTS	VIRTUAL PRODUCTS	SKILLS	ABOUT US	LEGAL	SHOPS	CONTACT US	
		НОМЕ	I MY ACCOUR	NT MY SELLER AC	COUNT			
Application								
* Seller name	Seller Wasab							
* Seller email		1.4						
	seller@wasab							
* Phone number	+390000000	00						
* Introduction	I want to beco							
	I want to beco	ome a seller						
	Give us more inf	ormation about you and your ;	products that yo	ou are going to sell o	n our marketpla	се	4	
							SUBMIT	
< Back to your account 🛖 Hom	е							
		Figure 1	3: Selle	r account	creatio	on		



•• •wasabi•		Search our catalog			٩			옫 Seller Wasabi 🍹 Cart	
	PRODUCTS	VIRTUAL PRODUCTS	SKILLS	ABOUT US	LEGAL	SHOPS	CONTACT US		
		НОМІ	E MY ACCOU	NT MY SELLER A	CCOUNT				
Il tuo profilo venditore non richieste.	è stato ancora ab	ilitato. Per entrare a far parte	e del nostro me	ercato per vendere	e i tuoi prodotti	i e ottenere co	mmissioni, invia una doma	inda con le informazioni	
SUBMIT APPLICATION									
< Back to your account A Home									

SIGN UP TO OUR NEWSLETTER

Send a seller request

Congratulations! Your application has be	een approved. You can now create your shop by completing the form below.		
* Seller name	Seller Wasabi		
Seller email	seller@wasabi.test		
• Shop name	Wasabi Store		
* Shop description	Lorem ipsum doloret sit amet		
• Shop address	Test 1, Italy		
* Shop phone number	+3900000000		
VAT number			
• Shop logo	*		
	app_icon.png	Browse	
	Recommended size: 250x250 px. Accepted formats: jpg, png, gif. Limit: 8Mb		
Shop banner	Choose file	Browse	
	Recommended size: 1170x170 px. Accepted formats: jpg, png, gif. Limit: 8Mb		
Banner URL			

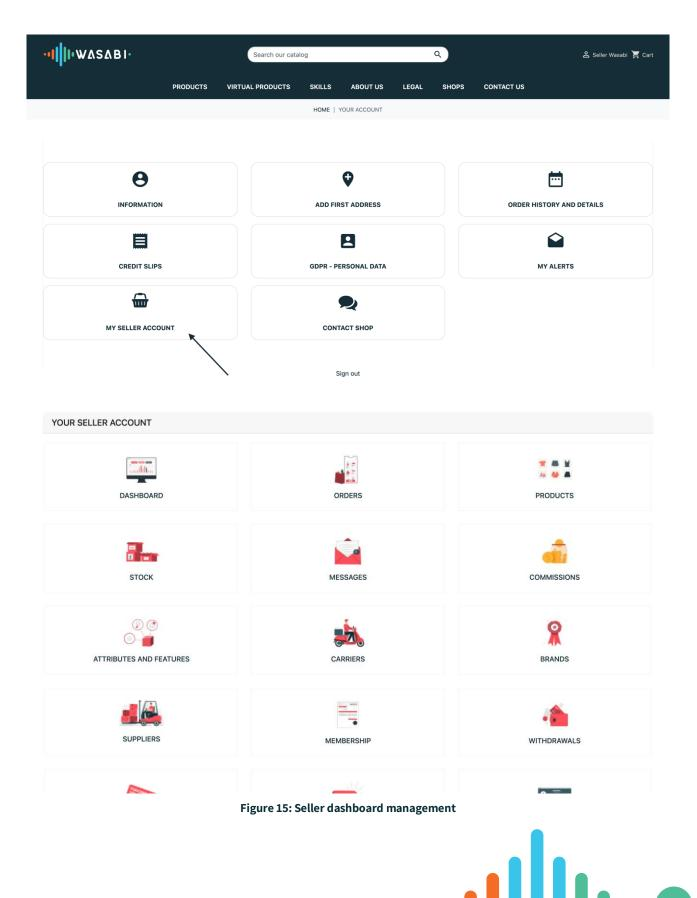
Figure 14: Seller creation





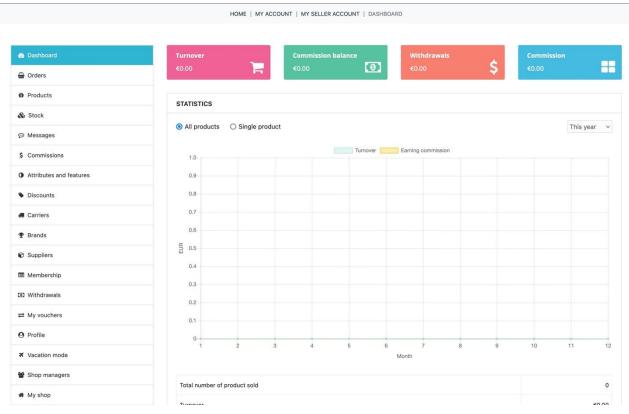
3.3 Manage your store.

Open the seller dashboard:





Check the seller dashboard for an overview of your store.

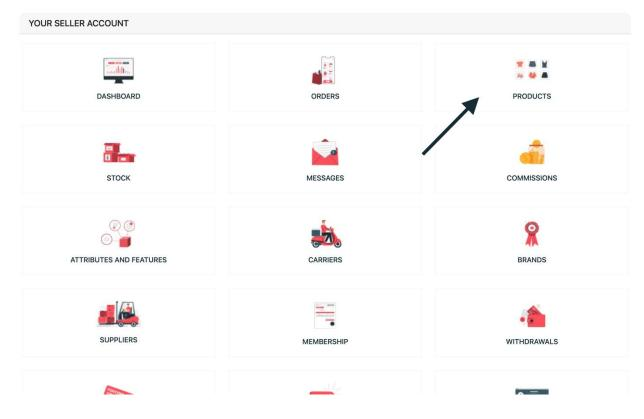








3.4 Create or edit products.



Open the seller dashboard and click on the product card. Create a new product front the button top right.

	HOME MY ACCOUNT MY SELLER ACCOUNT PRODUCTS
Dashboard	PRODUCTS O ADD NEW & EXPORT & IMPORT
Orders	ID * A Image Name * A Quantity * A Default category * A Price Status * Action
Products	- Min Max Min Max V Q FILTER
Stock	No items found
Messages	
Commissions	
Attributes and features	
Discounts	
Carriers	
Brands	
Suppliers	
Membership	
Withdrawals	
My vouchers	
Profile	
Vacation mode	
Shop managers	
My shop	



	HOME MY AC	COUNT MY SELLER ACCOUNT PRODUCTS					
B Dashboard	Product Name						
🖶 Orders	Standard product *						
Products							
& Stock	Base settings Quantities	Shipping Pricing SEO Options					
⊖ Messages							
\$ Commissions	Combinations	 Simple product Product with combinations File + Edit + View + Insert + Format + Tools + B I U + 66 o⁰ E + □ Paragraph + Fill in a striking short description of the product (displayed on product page and product list as abstract for customers and search engines). For detailed informations use the description tab. 					
• Attributes and features	Summary						
S Discounts	Summary						
Carriers							
🝷 Brands							
Suppliers							
Membership		0 of 800 characters allowed					
Withdrawals	Description	File × Edit × View × Insert × Format × Tools ×					
≓ My vouchers		↔ B I U S 66 d ^o E × k D Paragraph ×					
O Profile							
X Vacation mode							
📽 Shop managers		0 of 21944 characters allowed					
# My shop	Reference						

Figure 18: new product confirmation

Confirm the creation

4. CONCLUSIONS AND NEXT STEPS

WWSL is a foundational tool for Wasabi deployment, empowering instance owners to swiftly create customized instances. It offers flexibility, allowing tailored solutions, diverse business models, and decentralized data control. This adaptable framework fosters rapid deployment, ensuring a dynamic and responsive marketplace for a wide array of applications and services.

In addition, its open integration (fig.1) with the NFT-based royalty management framework for skill developers provided by ICCS and with the federation module by Atlantis enables the open and flexible deployment of Wasabi concept in the use cases already provided by the end users of the consortium and, in the future by the open call winners and third parties.

At M9, T3.1 has made available the WWLS to the partners of the project, first of all the from to the end users who will exploit it to implement their pilots. This job has been carried out in the six months from M4 to M9.

This activity has been successfully accomplished thanks to the coordination with WP1, to create a common understanding of what is the WWSL, and what are its instances and their functions.

WP1 collected the questions by the partners and end users, which have been discussed in the 5 workshops dedicated to alignment between WP1 and WP3, found an answer and created the basis to drive the end users to understand the functions and the limitations of the WWLS, necessary to define and implement their pilots.





The WWLS demonstrator has been delivered on time no deviations are foresees.

4.1 Lessons learnt and next steps

In hindsight, it would have been advisable to start WP1 and WP3 at the same time, to create a routine of common meetings to synchronize the reciprocal activities: in fact, the most significant problem faced by WP3 has been to drive the partners of WP1 towards the common understanding of the WWLS. This temporal gap has been recovered and this goal has been achieved: now WP1 and WP3 are aligned and coordinated.

The next step of T3.1 from now to its end at M15 will be to provide software deployment mechanism to create assistance solution instances in a public/private cloud edge device (D3.3) and the first implementation and demonstration of the federation (D3.4).

In addition, its will provide the support for the integration with the NFT-based royalty management framework for skill developers provided by ICCS and with the federation module by Atlantis. The support to the activities of T3.3 - Contract and tort law for AI-based digital assistance solution and T3.4 - Learning and training concept will be also carried out.

Thanks to the alignment reached with WP1, these next steps are reasonably achievable in the six months remaining to the end of T3.1 and will pave the way for a successful exploitation of WWLS for pilot deployments.

